
Technical features





403105 NANOWALL ROUND XXS 01

Wall applique for outdoor installation on a façade/wall, with one side light only. Body in anodized aluminum with phospho-chromatised and polyester powder coating, tempered safety glass, moulded silicone gasket and stainless steel screws. Constant current 350mA remote driver needed. With 1 x CREE "XP-G2" LED. IP66 rating.

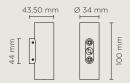
light source	light beam options	lumen output (lm)	lumin. efficacy (lm/w)
2700°K warm-white			
high-power led	8°	70	70.00
high-power led	32°	60	60.00
high-power led	45°	55	55.00
3000°K warm-white			
high-power led	8°	75	75.00
high-power led	32°	65	65.00
high-power led	45°	60	60.00
4000°K neutral-white			
high-power led	8°	80	80.00
high-power led	32°	70	70.00
high-power led	45°	65	65.00

Anthracite Grey RAL 7016

Finish color options:

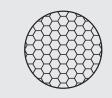
Textured Grey RAL 9006

Matt Black (on request)



Technical data

reenneur aata			
Wattage	1 WATT		
IP Rating	IP66		
IK Rating	IK08		
Material	Hard anodized aluminum		
Coating	polyester powder coating with phosphocromating pre-finish		
Light Source	1 x CREE "XP-G2" LED		
Screws	Stainless steel		
Remote driver	Constant current 350mA		
Glass	Tempered		
Power cable	0.3 mt. power cable included		
Gross weight	0,35 Kg		



AC0124 HONEYCOMB LOUVER

remote driver selection							
brand	manufacturer code	type	watt	IP rate	numbers of fixtures		
ALVIT Italy	AL1435S-IP	Constant current 350mA	14W	IP67	min 1 - max 8		
Meanwell	LPC-20-350	Constant current 350mA	16.8W	IP67	min 4 - max 12		